

Barcino Property SOCIMI, S.A. (en adelante "Barcino", la "Sociedad" o la "Compañía"), en virtud de lo previsto en el artículo 17 del Reglamento (UE) nº 596/2014 sobre abuso de mercado y en el artículo 227 de la Ley 6/2023, de 17 de marzo, de los Mercados de Valores y de los Servicios de Inversión, y disposiciones concordantes, así como en la Circular 3/2020 de BME MFT Equity sobre información a suministrar por empresas incorporadas a negociación en el segmento BME Growth de BME MTF Equity, (en adelante "BME Growth") pone en su conocimiento la siguiente:

OTRA INFORMACIÓN RELEVANTE

La Sociedad informa que, según el informe de tasación de los activos inmobiliarios de la Sociedad a fecha 31 de diciembre de 2023, elaborado mediante metodología RICS (Royal Institution of Chartered Surveyors) por Savills Valoraciones y Tasaciones, S.A.U., el valor total de la cartera de activos, ascendió a 57.550.000 euros (cincuenta y siete millones quinientos cincuenta mil euros).

Adicionalmente, la Sociedad detalla la siguiente información a 31 de diciembre de 2023 no sometida a procedimientos de revisión limitada ni auditoria:

Concepto	Importe (€)
Efectivo y otros depósitos a corto plazo	883.647
Gross Asset Value (*)	58.433.647
Net Asset Value (**)	44.005.343
NAV por acción	1,81

^(*) Correspondiente a la suma del valor de la cartera de activos según Savills Valoraciones y Tasaciones, S.A.U. y del efectivo y otros depósitos a corto plazo

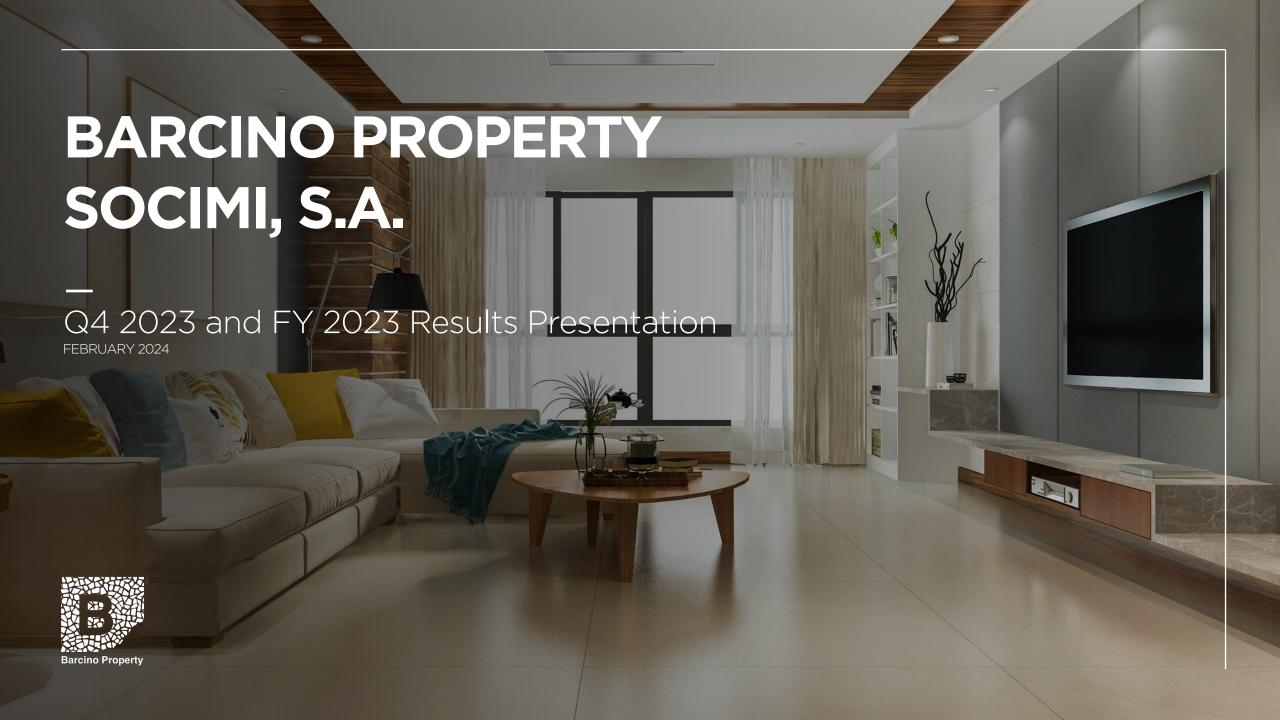
Y, ha publicado en su página web el informe trimestral correspondiente al cuarto trimestre de 2023. La presentación se adjunta al presente documento, sin perjuicio de la posibilidad de consultar el mismo en la página web de la Sociedad (www.barcinoproperty.com)

De conformidad con lo dispuesto en la Circular 3/2020, se hace constar que la información comunicada por la presente ha sido elaborada bajo la exclusiva responsabilidad de la Sociedad y sus administradores.

Quedamos a su disposición para cuantas aclaraciones precisen.

BARCINO PROPERTY SOCIMI, S.A.

^(**) Correspondiente al Gross Asset Value menos la deuda financiera



DISCLAIMER

This presentation (the "Presentation") has been prepared by Barcino Property SOCIMI, S.A. ("Barcino") and Vistalegre Property Management, S.L., -the Barcino's managing company- ("VPM"). This Presentation does not constitute and should not be construed as an offer, inducement, invitation to sell or issue, or the solicitation, inducement or invitation of an offer to buy, subscribe or acquire securities of Barcino and/or VPM. This Presentation is solely for informational purposes and should not be treated as investment advice or as any recommendation to take any decision. In addition, this Presentation does not consider the specific investment objectives, financial situation or particular needs of any recipient in any jurisdiction nor does it contain all the information necessary to fully evaluate any investment or transaction.

Accordingly, no part of this Presentation nor the fact of its distribution or communication should form the basis of, or be relied upon in connection with, or act as any inducement to enter into any contract, commitment or investment decision whatsoever in relation to any securities or otherwise. This Presentation was not prepared for the purpose of being used in connection with any offering of securities. This Presentation has not been independently verified and Barcino and/or VPM do not make any representation, warranty or undertaking, express or implied, and no reliance should be placed on the fairness, accuracy, completeness or correctness of the information, opinions or projections contained in the Presentation. Barcino and VMP and its respective current shareholders, advisers, officers, employees or agents shall have no liability whatsoever for any direct or consequential loss, damages, costs or prejudices whatsoever arising from any use of this Presentation or its contents or otherwise arising in connection with this Presentation.

Some of the information contained in the Presentation including, among other things, forecasts, goals, strategies, assessments and estimates are related to events factors, changing economic, business or other market conditions or prospect of growth anticipated by Barcino and/or VPM which are other than statements of historical facts and which realization is uncertain and is beyond the control of Barcino and/or VPM (the "Forward Looking Statements"). Forward Looking Statements can be identified from the context they are made. By their nature, Forward Looking Statements involve known and unknown risks, uncertainties, assumptions, estimates and other factors which do not constitute a proven fact, are based solely on Barcino's and VPM's subjective estimates and are not intended to give any assurances as to future results. There can be no assurance that Forward Looking Statements will prove to be accurate, as actual results

and future events could differ materially from those anticipated in such statements. Accordingly, readers should not place undue reliance on Forward Looking Statements due to the inherent uncertainty therein. Whether or not the information will materialize and will be affected, amongst other things, by risk factors inherent in the Public Investment Vehicle's operations, as well as developments in the general environs and external factors that affect the Public Investment Vehicle's operation, which cannot be estimated in advance and that are not within the control of Barcino and/or VPM.

Market and competitive position data in the Presentation has generally been obtained from industry publications and studies conducted by third parties. Certain statements in the Presentation regarding the market and competitive position data are based on the internal analyses of Barcino and/or VPM, which involve certain assumptions and estimates. These internal analyses have not been verified by any independent sources and there can be no assurance that the assumptions or estimates are accurate. Accordingly undue reliance should not be placed on any of the industry, market or competitive position data contained in the Presentation.

This Presentation and the information contained in the Presentation are provided as of the date of this Presentation and are subject to change, and Barcino and/or VPM are not under any obligation to update, complete, revise, verify, amend or keep current the information contained herein, whether as a result of new information, future events or results or otherwise. The information contained in the Presentation must not be relied upon for any purpose. Furthermore, anyone who is interested in making an investment, should inform itself independently and conduct its own investigation and analysis of the information contained in this Presentation, consult with legal, regulatory, tax, business, investment, financial and accounting advisers to the extent that he deems necessary, and should make his own investment decisions based upon his own judgment and advice from such advisers as he deems necessary and not upon any view expressed by Barcino and/or VPM or expressed in this Presentation.

This Presentation shall be governed and construed in accordance with the laws of Spain without regard to its conflict of law provisions and the receiver of this Presentation hereby irrevocably consents to the exclusive jurisdiction of, and venue in, the competent jurisdiction located in Barcelona, Spain.





O1/
Business Review

O4/
Remaining capex

O7/ 2023 forecast compliance

O2/ Q4 2023 results O5/ FY 2023 results

08/

RICS valuation and NAV per share

03/ Q4 2023 KPIs

06/ FY 2023 KPIs

09/ Appendix





Q4 AND FY 2023 Unaudited figures

OPERATING RESULTS BROADLY IN LINE WITH EXPECTATIONS

- Q4 2023 Gross Operating Income €671k, up +27% YoY (FY 2023 €2.5m, up +25% YoY)
- Q4 2023 Adjusted Net Operating Income (*) €373k, up +68% YoY (FY 2023 €1.4m, up +37% YoY)
- _ Q4 2023 EBITDA (*) €1.6m (FY 2023 €2.5m)
- Two buildings becoming fully operational this quarter (Q4 2023 combined rent €140k)
- Normalising level of activity and increasing mid-term supply resulting in rental price growth moderating and lower occupancy

DISPOSALS

- During Q4 2023, Barcino has completed the sale of 7 residential units for €2.5m. Barcino has deposit agreements for the sale of 3 additional residential units for €0.8m.
- Gains related to completed transactions amount to €1.3m (FY 2023 €1.4m)

CAPEX AND FINANCING

- In November, entire mortgage debt relating to asset 3 prepaid, €0.9m
- In December €857k of convertible loan, all principal and interest outstanding, prepaid

RICS VALUATION AND NAV PER SHARE

- 2023 YE RICS VALUATION, €57.5m
- 2023 YE Net debt, €13.5m
- 2023 YE NAV per share €1.81, +7.7% YoY



02/ Q4 2023

GROSS OPERATING INCOME:

- Increase in sales of €141k, +27% yoy
- BA sales up €19k compared to Q4 2022, an increase of +23% yoy
- Two new buildings have contributed €140k in Q4
- Sales of the remainder of the portfolio including mid-term and long leases, are down €18k, a -4% decrease YoY, in part due to disposals that we estimate account for c.€45K

OPERATING EXPENSES:

- Letting and platform fees up €12k, of which €10.5k are related to BA asset
- Short-term and mid-term costs (Utilities, Cleaning, Household replacement...) are up 5k, +11% YoY

STAFF COSTS:

 Personnel costs up €8k, due to salary increases and one more maintenance staff member

GENERAL AND ADMINISTRATIVE COSTS:

 Legal costs down €10k and VAT pro rata adjustment down €33K

ADJUSTED NOI:

_ Up €151k, +68% YoY

NOI:

 Property management fees down €171k, -85% YoY due to new Management agreement

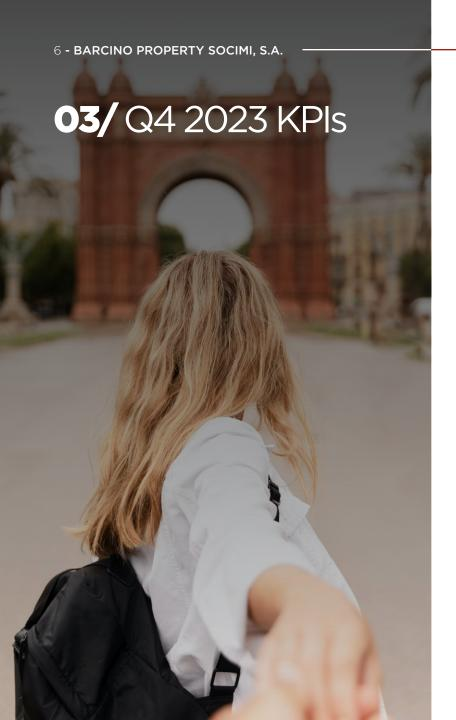
INTEREST:

 Interest expenses up €175k due to two new mortgages, convertible loans and interest rate increases during Q4 2023

BARCINO PROPERTY

530,019 530,019 (160,098) 369,921 70%	15%
530,019 (160,098) 369,921	15%
(160,098)	27% 15% 31%
369,921	
•	31%
70%	
(37,800)	
(109,998)	
222,123	68%
(200,500)	
21,623	1488%
(42,379)	
(26,943)	
0	
(47,699)	
(159,348)	
(207,047)	
(134,458)	
	(42,379) (26,943) 0 (47,699) (159,348) (207,047)





LFL MID TERM-REVENUES

260.000

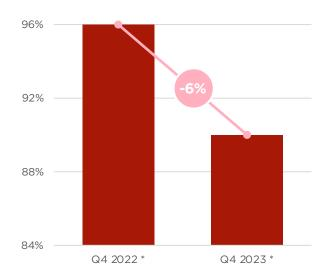


LFL mid term Q4 revenue growth based on 45 units

(**) +1% YOY

OCCUPANCY MID-TERM

100%



Occupancy down from 96% to 90%

Based on 45 units



^(*) Q4 2023 and Q4 2022 Unaudited figures (**) These 45 units have been leased for the entire year 2022 and 2023



- Currently remaining expected capex for last building requiring significant refurbishement is of c.€0.6m.
- There are still life leases and long-term lease units that may benefit from refurbishment in the future. Additional capex could add up to €1.5-2.5m over time

CAPEX	2022	2023*	REMAINING
Major Capex	3.1	2.5	0.6
Minor	0.1	-	0.0
PLANNED CAPEX	3.2	2.5	0.6



05/ FY 2023 RESULTS

GROSS OPERATING INCOME:

- Increase in sales of €505k, +25% YoY
- 7 units of MJ sale completed on Nov and Dec 2023, having a negative impact on sales of c.€45k
- BA sales up €119k compared to 2022, an increase of +32% YoY
- Two new buildings have contributed €208k in 2023
- Sales of the remainder of the portfolio including mid term and long leases, are up €180k, a +11% increase YoY

OPERATING EXPENSES:

- Letting and platform fees up €79k, of which €71k are related to BA asset
- Short term and mid term costs Utilities, Cleaning...) are up 50k, +32% YoY.
 €35k relate to utilities and €17k to cleaning costs

STAFF COSTS:

 Personnel costs up €46k, €18k due to therecruitment of an additional maintenance staff member and €28k personnel compensation

GENERAL AND ADMINISTRATIVE COSTS:

 Decrease €58k, legal costs down €48k

ADJUSTED NOI:

_ Up €377k, +37% YoY

NOI:

 Property management fees down €685k, 85% YoY due to new Management Agreement

INTEREST:

 Interest expenses up € 486k due to two new mortgages, convertible loans and interest rate increases during 2023

BARCINO PROPERTY

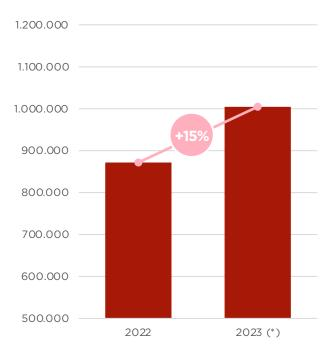
In EUROS	2023 (*)	2022	Var 23/22 %
P&L			
Rental Income	2,523,596	2,015,994	
GROSS OPERATING INCOME (GOI)	2,534,745	2,029,627	25%
OPERATING EXPENSES	(711,266)	(570,665)	25%
NET RENTAL INCOME (NRI)	1,823,478	1,458,962	25%
% margin	72%	72%	
Staff costs	(197,430)	(151,584)	
General and administrative expenses	(223,742)	(282,085)	
ADJUSTED NET OPERATING INCOME (NOI)	1,402,306	1,025,293	37%
Management Fee	(117,430)	(801,999)	
NET OPERATING INCOME (NOI)	1,284,876	223,294	475%
Non recurring expenses	(251,158)	(110,534)	
Excess provisions & other income and expenses	(662)	(7,855)	
Gains or losses on disposals	1,439,179	(286)	
EBITDA	2,472,235	104,618	
Depreciation & amortisations	(737,354)	(648,079)	
ЕВІТ	1,734,881	(543,461)	
Net interest	(848,394)	(362,030)	
ЕВТ	886,487	(905,491)	

^{* 2023} Unaudited figures





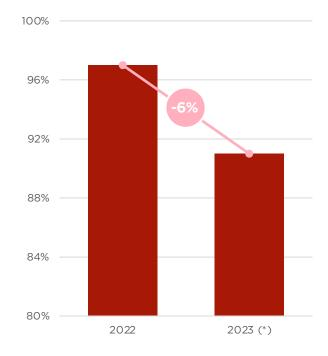
LFL MID TERM-REVENUES



LFL mid term 2023 revenue growth based on 45 units

(**) +15 YOY

OCCUPANCY MID-TERM



Occupancy down from 97% to 91%

Based on 45 units



 $^{(\}mbox{\sc '})$ 2023 Unaudited figures $(\mbox{\sc '})$ These 45 units have been leased for the entire year 2022 and 2023

07/ 2023 FORECAST COMPLIANCE

2023 operating results broadly in line with guidance. Gains from disposals have contributed €1.4m to EBITDA during 2023

	2023 (*)	2023 E	% compliance
GOI	2.5m	2.4-2.6m	105% - 97%
EBITDA	2.5m	1.3-1.4m	196% - 171%

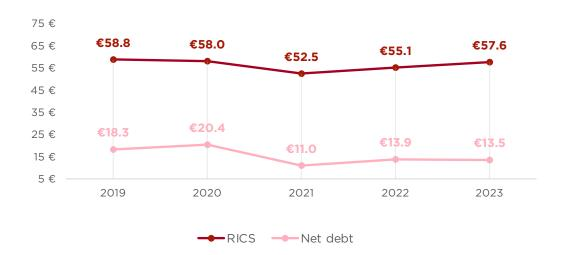


08/ RICS VALUATION AND NAV PER SHARE

RICS valuation of underlying assets has been fairly stable despite challenging market conditions

NAV per share of €1.81 at year end based on RICS valuation

RICS VALUATION AND NET DEBT (IN MILIONS EUROS)



Cash and other short-term deposits (*)	883,647	1,135,533
Gross Asset Value (GAV) (**)	58,433,647	56,205,533
Total Debt (*)	(14,428,304)	(14,994,667)

AMOUNT (€)

31/12/23

44,005,343

24,524,110

1.81

31/12/22

41,210,866

24,524,110

1.68

Net Asset Value (NAV) (***)

share outstanding

NAV per share

CONCEPT



^(*) Cash and other short-term deposits and total debt at 31/12/2023 are unaudited

^(**) Corresponding to the sum of the portfolio value according to Savills Valoraciones y Tasaciones, S.A.U. and JLL Valoraciones, S.A. and cash and other short-term deposits.

^(***) Corresponding to Gross Asset Value minus debt .



GEOGRAPHICAL FOOTPRINT (1/2)

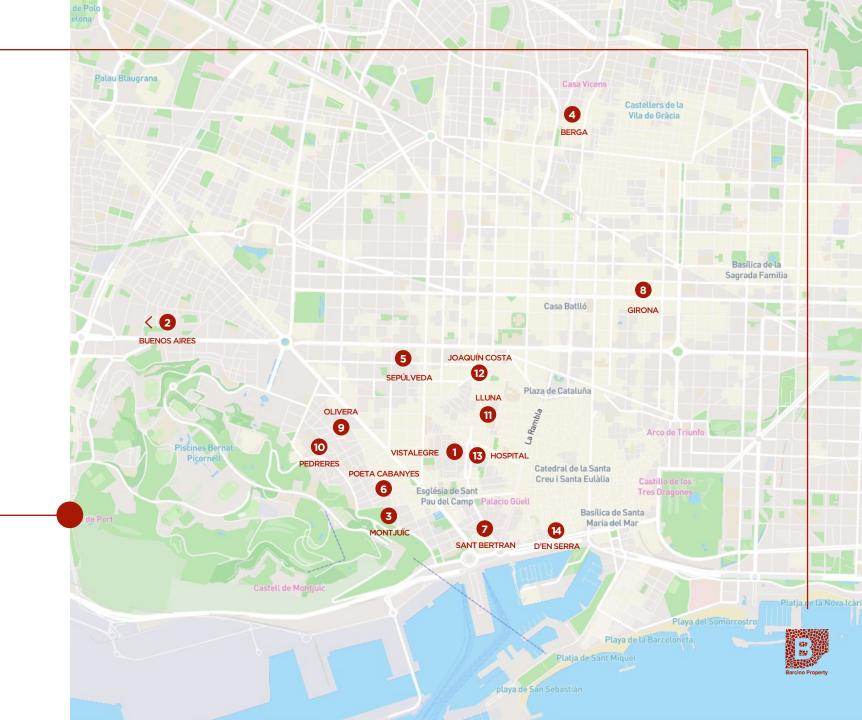
The Barcino porfolio is mostly located in central Barcelona

13 assets

are located in central Barcelona 1 asset

Barcelona

is located next to Barcelona in L'Hospitalet de Llobregat



GEOGRAPHICAL FOOTPRINT (2/2)



C. Vistalegre Barcelona Ciutat Vella district



C. Buenos Aires L'Hospitalet de Llobregat



P. Montjuïc Barcelona Sants-Montjuïc district



C. Berga Barcelona Gracia district



C. Sepúlveda Barcelona Eixample district




C. P. Cabanyes Barcelona Sants-Montjuïc district



C. Sant Bertran Barcelona Ciutat Vella district




C. Girona Barcelona Eixample district



C. Olivera Barcelona Sants-Montjuïc district



C. Pedreres Barcelona Sants-Montjuïc district



C. Lluna Barcelona Ciutat Vella district



C. Joaquín Costa Barcelona Ciutat Vella district



C. Hospital Barcelona Ciutat Vella district



C. d'en Serra Barcelona Ciutat Vella district



CONTACTS

Josep Turró

President of the Advisory Committee | Barcelona jturro@vistalegrepm.com

Laura Turró

COO | Barcelona |turro@vistalegrepm.com

Olga Sevillano

CFO | Barcelona osevillano@vistalegrepm.com





BARCINO PROPERTY SOCIMI, S.A.

Q4 2023 and FY 2023 Results Presentation

FEBRUARY 2024